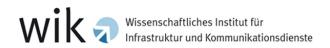
Terminal Dues: Winners, Losers, and Path to Reform

James I. Campbell Alex Kalevi Dieke Martin Zauner

Presentation at the CRRI - 19th Conference on Postal and Delivery Economics
June 2, 2011, St. Helier, Jersey



Agenda

- 1. Introduction
- 2. Terminal Dues Systems
- 3. Terminal Dues Model: Framework & Premises
- 4. Terminal Dues Model: Who Wins, Who Loses?
- 5. Reforming UPU Terminal Dues
- 6. Conclusions



1. Introduction

- Common sense in most industrialized countries that postal tariffs should reflect the cost of postal delivery
- What about terminal dues compared to a cost-reflective tariff?
 - Some postal operators are underpaid for delivery of int'l inbound mail
 - Some postal operators are overpaid for delivery of int'l inbound mail
 - > Terminal dues do not seem to be cost-reflective!
- Questions of our paper:
 - Which systems exist for terminal dues?
 - Who are the winners and who are the losers of such systems?
 - How to reform the existing system?



2. Terminal Dues Systems

1. UPU (Universal Postal Union)

- Terminal dues system for about 190 member countries
- •Framework of the 2008 UPU terminal dues system (relevant for model):

Flows between target syst. countries

- Related to 66% of the domestic tariff for 20g priority letter
- •Floor rate: 0.158 per item and 1.598 per kg
- •Cap rate: 0.237 SDR per item and 1.858 SDR per kg

Flows from/to/betw. transitional ctry.

- Flat rate of 3.727 SDR per kg
- Regardless of the number of postal items per kg



2. Terminal Dues Systems

2. REIMS (European terminal dues system)

- Agreement between European postal operators for charging int'l mail
- •Framework of the REIMS II agreement (relevant for model as public information only on this agreement; following REIMS-agreements with a similar structure):
- Priority letter post: 80% of the domestic tariff
- Non-priority letter post: 10% below the rate for priority mail
- Floor rate: 0.147 SDR per item and 1.491 per kg
- •A lot of countries have terminated the REIMS agreement; further countries will terminate by the beginning of 2012
- Increasing importance of bilateral agreements



- Scope: Mail exchange between 34 OECD countries and non-OECD countries
- Global assumption:
 - OECD countries = Industrialized countries (ICs)
 - Non-OECD countries = Developing countries (DCs)
- Goal: Identification of 'distortions' between different terminal dues regimes
- Reference terminal dues regime: bulk domestic postage



Premise 1: Estimating bilateral mail flows

- •UPU data 2007: total outbound volumes of each post office
- OECD statistics: bilateral trade in goods and services
- Intra-OECD outbound mail allocated according to bilateral trade data
- •Further adjustments necessary to align outbound with inbound volumes
 - Total reported outbound volume < reported inbound volume
 → difference assumed to be remail ("unknown origin")
 - "Unknown origin mail" distributed to flows using shares of "known volumes"



Premise 2: Domestic postage rates

Based on UPU tariff data base by weight step for 2008

Assumptions on

	IC	DC
Rate for inbound priority mail	80%	100%
Rate for inbound non-priority mail	60%	80%
Share of non-priority mail	40%	60%

Premise 3: Profiles of outbound international mail

Based on recent survey on profiles by UPU

Avg. weight per letter post item

ICs: 80.0 g (=12.50 IPK)

DCs: 75.5 g (=13.25 IPK)

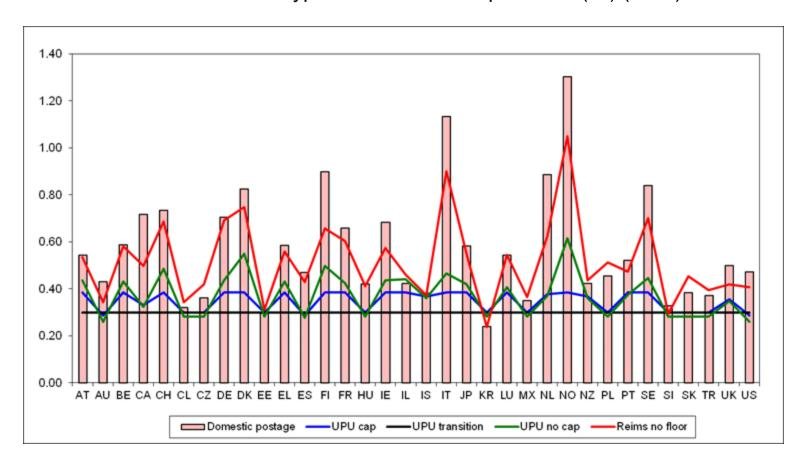


Volume distribution per format

ICs: 69.8% (P); 19.1% (G); 11.1% (E)

DCs: 71.6% (P); 18.2% (G); 10.2% (E)

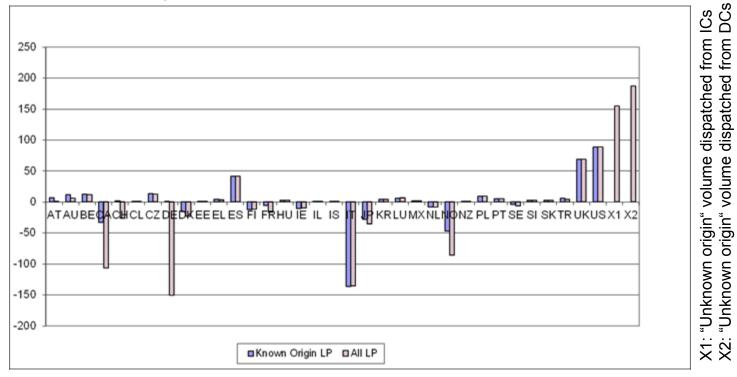
Estimated terminal dues for typical inbound letter post item (IC) (SDR)





4. Terminal Dues Model: Who Wins, Who Loses?

Intra-OECD net gains/losses (m SDR): UPU vs. domestic bulk rate



Winners: ES, US, UK

avg./low dom. rates and/or net exporters

Losers: CA, (DE), IT, JP, NL,

high dom. rates and/or net importers

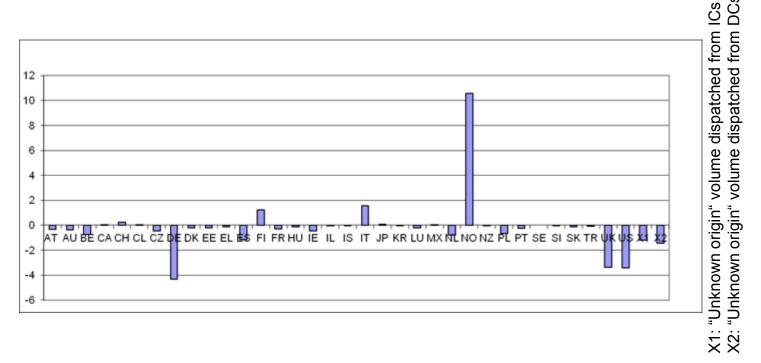
NO

Total distortion: 299-618m SDR



4. Terminal Dues Model: Who Wins, Who Loses?

Net effect on Sweden Post (m SDR): UPU vs. domestic bulk rate (only known LP)



- Sweden Post: Net-loser (4.14 m SDR) under UPU terminal dues
- High loss caused by exchange with DE, UK, US
- High profit from exchange with other countries (NO!)



4. Terminal Dues Model: Who Wins, Who Loses?

- Details of international bilateral exchanges of mail among post offices are hidden from public view (how much, under what agreement...?)
 - Model can only demonstrate basic effect of different terminal dues regimes
- General observation of terminal dues model:
- Winners: countries with average/low domestic postage rates and/or net exports
- Losers: countries with high domestic postage rates and/or net imports



5. Reforming UPU Terminal Dues

- Solution is long understood by policy makers
 - US Dept of Justice (1990: "terminal dues [that] differ from the actual cost of completing delivery ... have the potential to distort competition"
 - EU Commission (1992): "compensation charges between postal administrations ought to be based on the delivery proportion of the inland tariff."
 - UPU (1997): "rates of terminal dues which are not based on the internal tariffs or costs of delivery in the country of destination, create incentives for an economically wrong organization of cross-border transport networks and letter-post streams."
- Suggestion: Simplify political issues by dividing reform into 3 agreements
 - a) Agreement on IC-IC terminal dues (OECD)
 - b)Agreement on rebates for "social mail" sent by DCs to ICs
 - c)Simplified agreement for DC-DC traffic



5. Reforming UPU Terminal Dues

a) Agreement on IC-IC terminal dues

- Common interest in liberal trade in postal and delivery services
- Favorable balance among small number of winners and losers
- National competition and postal laws generally favor reform
- Elements of agreement:
 - Grant foreign USPs and mailers non-discriminatory access to government ensured services on the same terms as available to national residents;
 - Require USPs to provide, for primary universal services, simplified tariffs that are aligned to domestic tariffs;
 - Allow USPs to adjust tariffs and adopt bilateral agreements where costjustified and transparent;
 - Ensure compliance impartial and effective regulatory authority



5. Reforming UPU Terminal Dues

- b) Agreement on terminal dues rebates for "social mail" sent by DCs to ICs
 - Consensus on continuation of subsidies for social mail while preventing abuse by IC mailers and post offices
 - Shift enforcement from destination IC post office to origin DC govt
 - DCs to pay normal TDs for all mail sent to ICs
 - IC govts provide rebates I
 - More flexible: ICs can focus on most deserving DCs.
- c) Agreement establishing a simple classification of DC post offices based on the domestic postage rates
 - Neither one single TD rate (current system) nor 157 domestic postage rates makes sense.



6. Conclusions

- UPU system favours countries with low/average domestic rates and/or net exports over countries with high domestic postage rates and/or net imports
- Among OECD countries (ICs), overall distortion equal to 40% of the market
- ➤ Reforming option 1 (for flows IC←→IC):
 Countries should give mailers of other countries non-discriminatory access to their domestic postage rates
- ➤ Reforming option 2 (for flows DC→IC):
 Rebates for terminal dues for "social" mail sent by DCs
- ➤ Reforming option 3 (for flows IC→DC): Developing a simple set of terminal dues groups based on domestic postage rates (incl. allowances for subsidies by national governments, if any)

